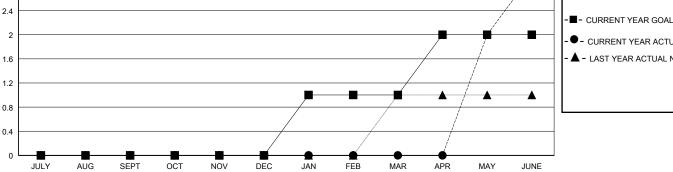
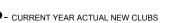
MONTHLY MEMBERSHIP PROGRESS REPORT

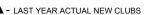
District 4 L5

Results as of: 6/30/2024

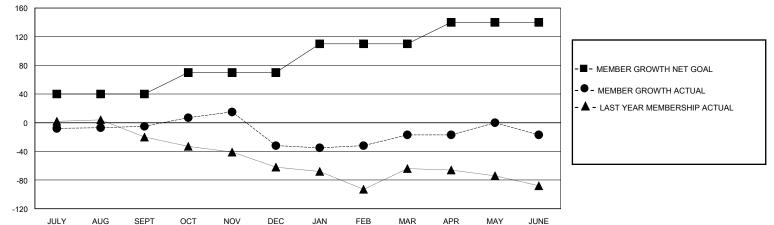
GMT:			GMT CA						
	Clubs								
	RESULTS FOR	R 2023-2024		RESULTS FOR 2023-2024					
QUARTER	NEW CLUB GOAL	NEW CLUBS	DROPPED CLUBS	QUARTER MEM	BER GROWTH NET GOAL	MEMBER GROWTH ACTUAL	DROPPED MEMBERS ACTUAL (including transfers)		
JULY/AUG/SEPT	0	0	0	JULY/AUG/SEPT	40	45	40		
OCT/NOV/DEC	0	0	2	OCT/NOV/DEC	30	36	61		
JAN/FEB/MAR	1	0	0	JAN/FEB/MAR	40	77	27		
APR/MAY/JUNE	1	3	1	APR/MAY/JUNE	30	94	88		
	GOALS	AND ACTUA	L NEW CLUBS C	UMULATIVE					
3.2									
2.8									
2.4						-■- CURRENT YEAR GO	DALS FOR NEW CLUBS		











DROPPED CLUBS: 3		31 CLUBS OF 45 ADDED 1 OR MORE NEW MEMBERS	GENDER DISTRIBUTION MALE 388 (45.75%)		
DROPPED MEMBERS			FEMALE	458 (54.01%)	
DECEASED	18	CLICK HERE FOR CUMULATIVE	TOTAL FAMILY UNIT MEMBERS		218
CLUB CANCELLED 36 OTHER 162		MEMBERSHIP DATA			114
			FAMILY MEMBERS PAYING HALF		
TOTAL	216				